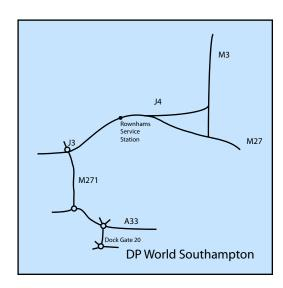
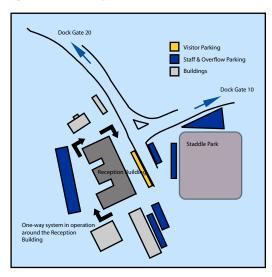


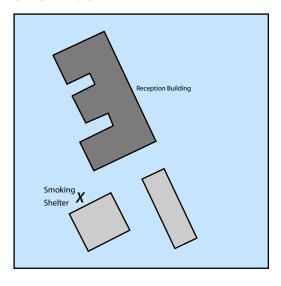
# **VISITOR INFORMATION**



## **CAR PARKING**



## **SMOKING SHELTER**



## WHERE TO FIND US

## By Rail:

Travel to Southampton Central. This is the main route from Waterloo, Winchester & Cardiff. Exit station left on platform 4 which is nearest Dock Gate 10 and take a taxi to the terminal. No public buses run to the terminal.

#### Via M3:

At junction 4 follow signs for M27 West toward and follow directions below on the M27.

#### Via M27:

Exit M27 at junction 3. Take the M271 exit, at the roundabout take the first exit A35, stay in the inside lane towards the Millbrook Roundabout. Take the fourth exit, turning right into Dock Gate 20. Turn left and follow road to the terminal.

## From City Centre:

Drive along West Quay Road and turn left into Dock Gate 10. Turn right at the roundabout, follow the road to next roundabout before the railway crossing, go straight across and follow the road to next roundabout and take the second exit.

Drive to the end of the road which is a T junction and then turn left into the terminal and park.

# **PORT SECURITY**

Security is important at DP World Southampton to ensure the safety of our employees and visitors.

When visiting the terminal there are some important points to remember:-

- Please ensure you notify a representative of the company when you will be visiting.
- When visiting DP World Southampton please ensure you bring with you an official source of photographic ID, such as a passport or driving licence.
- You may be asked to participate in a personal search
- You will be issued with a site pass by Security at Reception, please ensure you wear this pass at all times while at the terminal. You may be asked to show your pass at various points around the terminal. This pass needs to be returned to Reception when leaving the terminal.

# **SMOKING**

There is a strict 'no smoking' policy in effect at DP World Southampton. However there are smoking shelters situated at various points around the terminal. The map opposite highlights the position of the shelter near the reception building. If you wish to smoke please ask your DP World Southampton Representative to show you where the most appropriate shelter is situated.